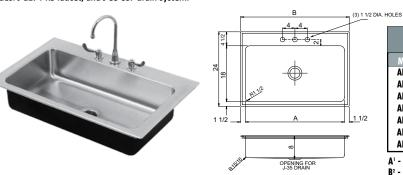
INSTITUTIONAL GRADE LARGE CAPACITY STYLIST DROP-IN SINKS

ARB SERIES STAINLESS STEEL SINK

NEW PRODUCT GROUP!

Constructed of 18 gauge, type 304 stainless steel • Faucet flange at rear of compartment • Interior and top surfaces polished to a non-porous Hand-Blended Just Finish • Smooth fully coated underside insulates for sound and reduces condensation • Straight-sided compartment with 1-1/2" radius corners provides greater capacity • Self-rimming top mount Grip-Rim Plus with stainless steel mounting channels • Drain punch #35 center rear for Just J-35 unless otherwise specified. Includes: J-1174-KS faucet, and J-35-SSF drain system.



| ARB-SERIES - DROP-IN SINKS LEDGE REAR | | | | | |
|--|------------|-----------------------|-------|--|--|
| Model No. | A 1 | B ² | Depth | | |
| ARB-2435-A-GR-T | 32 | 35 | 8 | | |
| ARB-2437-A-GR-T | 34 | 37 | 8 | | |
| ARB-2443-A-GR-T | 40 | 43 | 8 | | |
| ARB-2445-A-GR-T | 42 | 45 | 8 | | |
| ARB-2451-A-GR-T | 48 | 51 | 8 | | |
| ARB-2457-A-GR-T | 54 | 57 | 8 | | |
| ARB-2463-A-GR-T | 60 | 63 | 8 | | |

A¹ - Inside Width B² - Overall Width

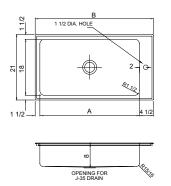
ARR SERIES STAINLESS STEEL SINK

Constructed of 18 gauge, type 304 stainless steel • Faucet flange to right of compartment • Interior and top surfaces polished to a non-porous Hand-Blended Just Finish • Smooth fully coated underside insulates for sound and reduces condensation

• Straight-sided compartment with 1-1/2" radius corners provides greater capacity • Self-rimming top mount Grip-Rim Plus with stainless steel mounting channels • Drain punch #35 center rear for Just J-35 unless otherwise specified.

Includes: JPR-501 pre-rinse faucet, and J-35-SSF drain system.





| ARR-SERIES - DROP-IN SINKS LEDGE RIGHT | | | | | |
|---|------------|-----------------------|-------|--|--|
| Model No. | A 1 | B ² | Depth | | |
| ARR-2138-A-GR-T | 32 | 38 | 8 | | |
| ARR-2140-A-GR-T | 34 | 40 | 8 | | |
| ARR-2146-A-GR-T | 40 | 46 | 8 | | |
| ARR-2148-A-GR-T | 42 | 48 | 8 | | |
| ARR-2154-A-GR-T | 48 | 54 | 8 | | |
| ARR-2160-A-GR-T | 54 | 60 | 8 | | |
| ARR-2166-A-GR-T | 60 | 66 | 8 | | |

A¹ - Inside Width B² - Overall Width

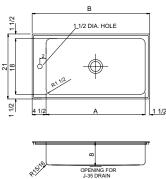
ARL SERIES STAINLESS STEEL SINK

Constructed of 18 gauge, type 304 stainless steel • Faucet flange to left of compartment • Interior and top surfaces polished to a non-porous Hand-Blended Just Finish • Smooth fully coated underside insulates for sound and reduces condensation

• Straight-sided compartment with 1-1/2" radius corners provides greater capacity • Self-rimming top mount Grip-Rim Plus with stainless steel mounting channels • Drain punch #35 center rear for Just J-35 unless otherwise specified.

Includes: JPR-501 pre-rinse faucet, and J-35-SSF drain system.





| ARL-SERIES - DROP-IN SINKS LEDGE LEFT | | | | |
|--|----|------------|-------|--|
| Model No. | A | B 2 | Depth | |
| ARL-2138-A-GR-T | 32 | 38 | 8 | |
| ARL-2140-A-GR-T | 34 | 40 | 8 | |
| ARL-2146-A-GR-T | 40 | 46 | 8 | |
| ARL-2148-A-GR-T | 42 | 48 | 8 | |
| ARL-2154-A-GR-T | 48 | 54 | 8 | |
| ARL-2160-A-GR-T | 54 | 60 | 8 | |
| ARL-2166-A-GR-T | 60 | 66 | 8 | |

A¹ - Inside Width

B² - Overall Width